

Application Software Products, Western Europe

Leading Vendors. 1990

Company	Revenues (\$M)	Mkt. Share (%)
IBM	340	4
Microsoft	250	3
Lotus	240	3
SAP	180	2
CA	170	2
ESP- 2		INPUT

Notes		




Application Software Products, Western Europe

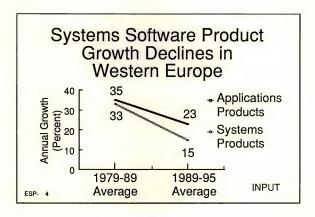
Equipment Platform Analysis

	User Expenditures (\$ Billions)		
Subsector	1991	CAGR (%)	1996
Mainframe	1.0	3	1.2
Minicomputer	2.9	14	5.6
Workstation/PC	5.1	23	14.0

ESP- 3 INPUT

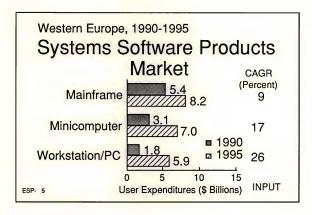
Notes			







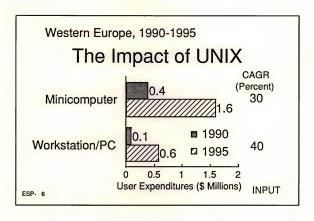


















Leading Vendors—Western Europe, 1989

Systems Software Products

	Company	Mkt. Share (%)	Revenues (\$ M)
	IBM	25	2,255
	Digital	8	700
	Siemens	6	560
	Bull	4	360
	ICL	3	265
cn.	7		INPUT

ESP- 7 INPUT

Notes	




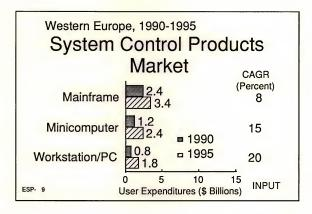
Leading Independent Vendors—W. Europe, 1989


Systems Software Products


Company	Mkt. Share (%)	Revenue (\$M)
CA	2	215
Oracle	2	195
Software AG	2	155
Microsoft	1	85
Cincom	1	65
ESP- 8		INPUT

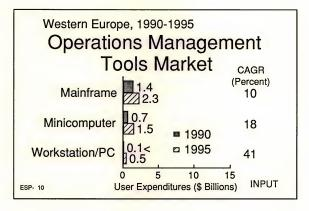
Notes		


















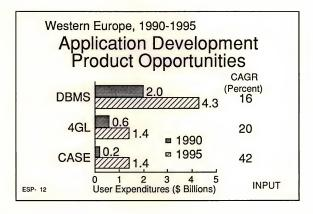
5/1/91
















Application Software Products, Western Europe Country Markets

User Expenditures (\$ Billions) 1991 CAGR (%) 1996 Country France 2.3 20 5.9 Germany 1.5 18 3.4 United Kingdom 1.3 14 2.6 2.7 Italy 16 INPUT

Notes	

ESP- 13




SAP

	Mainframe-based accounting software
Strengths	Level of functionality German client base

ESP- 14 INPUT

Notes		



	SAP
Focus	Developing midrange market New technology
Direction	UNIX and AS/400 Increased global presence
ESP- 15	INPUT

Notes			

