INPUT PRODUCTION WORK ORDER (Please fill out both sides) DATE DUE: ASAP PROJECT CODE: SPRE DATE IN: AUTHORIZED BY: □ NFW ☐ REPEAT ☐ REPEAT W/CHANGE WORK SPECIFICATIONS PRINTING SPECIFICATIONS DATE OF PRESENTATION: Quantity/Slides/Foils Additional Information Quantity/Hard Copy □ 35mm Slides Paper Size ☐ Foils Finished Size □ Exhibits Number of Pages Questionnaire Outside Printer □ Letter Photocopy ☐ Business Card ☐ Single side □ Note Paper Double side ☐ Newsletter □ Three hole punch ☐ News Release ☐ Velobind punch Form Trim to X ☐ Brochure Binding Cover Design LIST OF YEALIBHS Cover TABLE OF CONTENTS Paper Color WHITE Number of pages submitted 4 Text Ink Color Graphics Copyright Paper ā Fold 1/2 fold 1/3 fold Pad SPECIAL INSTRUCTIONS Saddle Stitch Box ☐ Shrink Wrap Staple Corner 2 2 on side TOCILOE AND MAILING SPECIFICATIONS Envelope: No. 10 9 x 12 10 x 13 Reply Envelope Quantity_ ☐ First Class ☐ Bulk ☐ Address Labels (Zip Code Order) Quantity Enclosures: Distribution: ☐ Letter ☐ Initial Mailing ☐ Shelf Stock 10 Questionnaire □ Newsletter □ NJ DC Lon □ News Release Form 750 London ☐ Brochure Paris ☐ Business Reply Envelope ☐ Japan TOTAL MAIL COPIES DIRECTLY TO: 200

QUALITY CONTROL PROOFREADING SIGNOFF

DESCRIPTION			
PROJECT CODE			
AUTHOR			
DATE TO PROOFREADER	TO BE PROOFED BY	INITIAL	DATE
FINAL Q.C.			
READY FOR PRINT	rer		

INPUT's Research Studies

Yes

Please enter my order as described: Professional Services Challenges-Western Europe, 1989-1994

- ☐ £1150 if ordered by 31 January 1990
- £1950 if ordered after 31 January 1990

Clients may purchase additional copies	at £395 per copy.
☐ Please send extra re	eports.
Choque	ıt of £
750.	ourchase order number in the
The ti	thorisation. UK prices exclude VAT.
CON MEDILE.	ntial all information provided by INPUT through this
	e used only by the employees of and within the current of the disclosed to any other organisation or person dorganisations without written consent of INPUT.

The client agrees to control access to the information provided to prevent unauthorised disclosure in violation of this agreement.

INPUT exercises its best efforts in preparation of the information provided under this Agreement and believes the information contained therein to be accurate. However, INPUT shall have no liability for any loss or expense that may result from incompleteness or inaccuracy of the information provided. INPUT reserves the right to change or modify the content of the program in response to changing client requirements.


INPUT LTD.

Piccadilly House 33-37 Regent Street London SW1Y 4NF England Telephone: 01-493 9335 Telex 27113 INPUT G Fax 01-629 0179

Signature

Authorised By:	Accepted By INPUT:
Organisation	Signature
Name	Name
Tite	Title
Address	Date
Telephone	

SPRE 1/90




Professional Services Challenges— Western Europe, 1989-1994

TABLE OF CONTENTS

- INTRODUCTION
 - A. Scope and Objectives
 - B. Methodology
 - C. Report Structure
- EXECUTIVE OVERVIEW
 - A. Key Challenges
 - B. The Quality Issue
 - C. Recommendations
- III. MARKET ANALYSIS AND FORECAST
 - A. Market Forecast
 - B. Market Dynamics
 - C. Market Structure
 - D. Competition
 - E. Country markets
- IV. THE CLIENT CHALLENGE
- A. The Client View
 - 1. The need for Professional Services
 - 2. Selecting a vendor
 - End-user concerns
 - 4. The future
 - B. The Client Challenge
- THE SERVICE CHALLENGE
 - A. Systems Integration
 - A strategic issue
 - The opportunities
 The risks

 - 4. The implications
 - B. New Services
 - Alternative approaches

 - 2. Software maintenance
 - C. The Service Challenge



VI. THE PRODUCTIVITY CHALLENGE

- A. The Fourth Generation
 - 1. Products
 - 2. Languages
- Prototype
 Software Tools and Methods
 - 1. Methodologies
 - 2. CASE
 - 3. Quality Assurance
- C. The Productivity Challenge

VII. THE PEOPLE CHALLENGE

- A. The Skills Problem
- B. Trends and Opportunities
 - 1. Trends
 - Technology
 - 3. Standards
 - 4. Strategic consultancy
- C. The People Challenge

VII. CONCLUSIONS AND RECOMMENDATIONS


APPENDIX A: Professional Services Revenues

APPENDIX B: Forecast Reconciliation

APPENDIX C: End-User Survey-Questionnaire

APPENDIX D: Survey-Sample Structures

APPENDIX E: Vendor Survey-Questionnaire



Professional Services Challenges-Western Europe, 1989-1994

TABLE OF CONTENTS

- INTRODUCTION
 - A. Scope and Objectives
 - B. Methodology
 - C. Report Structure
- EXECUTIVE OVERVIEW
- - A. Key Challenges
 - B. The Quality Issue
- C. Recommendations

III. MARKET ANALYSIS AND FORECAST

- A. Market Forecast
- B. Market Dynamics
- C. Market Structure
- D. Competition
- E. Country markets

IV. THE CLIENT CHALLENGE

- A. The Client View
 - 1. The need for Professional Services
 - 2. Selecting a vendor
 - 3. End-user concerns
 - 4. The future
 - B. The Client Challenge

THE SERVICE CHALLENGE

- A. Systems Integration
 - A strategic issue
 The opportunities
 The risks

 - 4. The implications
- B. New Services
 - 1. Alternative approaches
 - Software maintenance
- C. The Service Challenge

VI. THE PRODUCTIVITY CHALLENGE

- A. The Fourth Generation
 - 1. Products
 - 2. Languages
- Prototype
 Software Tools and Methods
 - 1. Methodologies
 - 2. CASE
 - 3. Quality Assurance
- C. The Productivity Challenge

VII. THE PEOPLE CHALLENGE

- A. The Skills Problem
- B. Trends and Opportunities
 - 1. Trends

 - Technology
 Standards
- 4. Strategic consultancy C. The People Challenge

VII. CONCLUSIONS AND RECOMMENDATIONS

APPENDIX A: Professional Services Revenues

APPENDIX B: Forecast Reconciliation

APPENDIX C: End-User Survey-Questionnaire

APPENDIX D: Survey-Sample Structures

APPENDIX E: Vendor Survey—Questionnaire

Professional Services Challenges— Western Europe, 1989-1994

LIST OF EXHIBITS


- Information Services Industry Structure
- П W. Europe Professional Services Forecast
 - Reasons for Using Professional Services
 - Selection Criteria for Professional Services
 - User Concerns over Professional Services
 - Key Vendor Challenges in Professional Services
 - The Quality Issue—Contributory Factors
 - Delivery of Professional Services
 - Recommendations
- Ш W. Europe Professional Services Forecast
 - Professional Services-Leading European Vendors
 - Proportion of Country Professional Services Markets
 - User Concerns-Independence from Equipment Vendor
 - Professional Services Revenues W.Europe (\$U.S. millions)
 - -2 -3 -4 -5 -6 -7 -8 Professional Services Leading Vendors, France 1988
 - Professional Services Leading Vendors, United Kingdom 1988
 - Professional Services Leading Vendors, W. Germany 1988 -9 Professional Services Leading Vendors, Italy 1988
 - -10
 - Professional Services Leading Vendors, Netherlands 1988
 - -11 Professional Services Leading Vendors, Belgium 1988
 - -12 Professional Services Leading Vendors, Sweden 1988
 - -13 Professional Services Leading Vendors, Spain 1988
 - -14 Professional Services Leading Vendors, Switzerland 1988
 - -15 Professional Services Leading Vendors, Denmark 1988
 - -16 Professional Services Leading Vendors, Finland 1988
 - -17 Professional Services Leading Vendors, Norway 1988
 - -18 Professional Services Leading Vendors, Austria 1988
- IV Reasons for Using Professional Services
 - Selection Criteria for Professional Services
 - Selection Criteria—United Kingdom
 - Selection Criteria—France
 - Selection Criteria—W.Germany
 - Selection Criteria—Italy
 - Selection Criteria-Manufacturing and Finance
 - P.S. User Preference for Vendor Type
 - User Preference for P.S. Vendor Type by Country
 - -10 User concerns-Response Profile
 - -11 Top User Concerns

- -12 Overall User Concerns-Too Expensive
- United Kingdom User Concerns-Too Expensive -13
- -14 France User Concerns—Too Expensive
- -15 Overall User Concerns—Loss of Internal Expertise
- -16 United Kingdom User Concerns—Loss of Internal Expertise
- -17 Benelux User Concerns-Loss of Internal Expertise
- -18 Overall User Concerns—Knowledge of Business Application
- -19 United Kingdom User Concerns—Knowledge of Business Application
- -20 France User Concerns-Knowledge of Business Application Overall User Concerns—Dependency on Outsider
- -21 -22 W. Germany User Concerns-Dependency on Outsider
- -23 Development Activity-Planned Applications
- -24 End-User Negative Comments
- -25 Professional Services Europe—Key Vendor Challenges
- -1 Systems Integration—Complexity factors
- CASE Consultancy Activities VI -1
 - -2 Quality Assurance—Opportunities
 - -3 Quality Assurance—Reasons for Failure
- VII Effect of 1992—Opportunities
 - M.I.S. Department Challenges
 - Participation in Standards—Opportunities
 - Technical Issues-Interested End-Users
 - Technical Issues
 - Strategic Directions
- VIII -1 Software Tools 1989 Exhibitors-Computer-Aided Maintenance
- -1 Forecast Data, Austria 1988-1994
 - -2 Forecast Data, Belgium 1988-1994
 - -3 Forecast Data, Denmark 1988-1994
 - Forecast Data, Finland 1988-1994
 - -5 Forecast Data, France 1988-1994
 - -6 Forecast Data, W. Germany 1988-1994 -7
 - Forecast Data, Italy 1988-1994 -8 Forecast Data, Netherlands 1988-1994
 - -9 Forecast Data, Norway 1988-1994
 - -10 Forecast Data, Spain 1988-1994
 - -11 Forecast Data, Sweden 1988-1994
 - -12 Forecast Data, Switzerland 1988-1994
 - -13 Forecast Data, United Kingdom 1988-1994
- -14 Forecast Data, Rest of Europe 1988-1994
- B -1 Reconciliation between 1988 and 1989 Forecasts

Professional Services Challenges— Western Europe, 1989-1994

LIST OF EXHIBITS

- Information Services Industry Structure
- П -1 W. Europe Professional Services Forecast
 - -2 Reasons for Using Professional Services
 - -3 -4 Selection Criteria for Professional Services User Concerns over Professional Services
 - -Ś Key Vendor Challenges in Professional Services
 - -6 The Quality Issue—Contributory Factors
 - -7 Delivery of Professional Services
 - Recommendations
- Ш W. Europe Professional Services Forecast
 - -2 -3 Professional Services—Leading European Vendors
 - Proportion of Country Professional Services Markets
 - User Concerns-Independence from Equipment Vendor
 - -4 -5 Professional Services Revenues W.Europe (\$U.S. millions)
 - -6 Professional Services Leading Vendors, France 1988
 - -**7** Professional Services Leading Vendors, United Kingdom 1988
 - -8 Professional Services Leading Vendors, W. Germany 1988 -9
 - Professional Services Leading Vendors, Italy 1988 -10 Professional Services Leading Vendors, Netherlands 1988
 - -11 Professional Services Leading Vendors, Belgium 1988
 - -12 Professional Services Leading Vendors, Sweden 1988
 - -13 Professional Services Leading Vendors, Spain 1988
 - -14 Professional Services Leading Vendors, Switzerland 1988
 - -15 Professional Services Leading Vendors, Denmark 1988
 - -16 Professional Services Leading Vendors, Finland 1988
 - -17 Professional Services Leading Vendors, Norway 1988
 - -18 Professional Services Leading Vendors, Austria 1988
- ΙV Reasons for Using Professional Services
 - Selection Criteria for Professional Services
 - Selection Criteria—United Kingdom
 - Selection Criteria—France
 - Selection Criteria-W.Germany
 - -6 Selection Criteria—Italy
 - -7 Selection Criteria—Manufacturing and Finance
 - -8 P.S. User Preference for Vendor Type -9 User Preference for P.S. Vendor Type by Country
 - -10 User concerns-Response Profile
 - -11 Top User Concerns



- -12 Overall User Concerns-Too Expensive
- -13 United Kingdom User Concerns-Too Expensive
- -14 France User Concerns-Too Expensive
- -15 Overall User Concerns-Loss of Internal Expertise
- United Kingdom User Concerns-Loss of Internal Expertise -16
- -17 Benelux User Concerns—Loss of Internal Expertise
 Overall User Concerns—Knowledge of Business Application
- -18
- -19 United Kingdom User Concerns-Knowledge of Business Application
- -20 France User Concerns-Knowledge of Business Application
- -21 Overall User Concerns-Dependency on Outsider
- -22 W. Germany User Concerns—Dependency on Outsider
- -23 Development Activity—Planned Applications
- -24 End-User Negative Comments
- -25 Professional Services Europe—Key Vendor Challenges
- -1 Systems Integration—Complexity factors
- VI -1 CASE Consultancy Activities
 - -2 -3 Quality Assurance—Opportunities
 - Quality Assurance—Reasons for Failure
- VΠ -1 Effect of 1992—Opportunities
 - -2 -3 M.I.S. Department Challenges
 - Participation in Standards—Opportunities
 - Technical Issues-Interested End-Users
 - -5 Technical Issues
 - Strategic Directions
- VIII -1 Software Tools 1989 Exhibitors—Computer-Aided Maintenance
- -1 Forecast Data, Austria 1988-1994
 - -2 Forecast Data, Belgium 1988-1994
 - -3 Forecast Data, Denmark 1988-1994
 - Forecast Data, Finland 1988-1994
 - -5 Forecast Data, France 1988-1994
 - -6 Forecast Data, W. Germany 1988-1994
 - Forecast Data, Italy 1988-1994
 - -8 Forecast Data, Netherlands 1988-1994
 - -9 Forecast Data, Norway 1988-1994
 - -10 Forecast Data, Spain 1988-1994
 - -11
 - Forecast Data, Sweden 1988-1994 -12 Forecast Data, Switzerland 1988-1994

 - -13 Forecast Data, United Kingdom 1988-1994
 - -14 Forecast Data, Rest of Europe 1988-1994
- -1 Reconciliation between 1988 and 1989 Forecasts



FROM INPUT LTD

1. 4.1990 17:41

FAX TRANSMITTAL FORM

33/37 REGENT STREET, LONDON SW1Y 4NF TEL: (01) 493 9335 TELEX: 27113 FAX: (01) 629 0179

DESTINATION	:	M · V ·	
FAX NUMBER	:		
ATTENTION	:	ANDREA	
		Telephone Number/Location	
NUMBER OF PAG	GES:	of	
CONFIDENTIAL	CORREST	ONDENCE: YES	ио
URGENT	:	YES	NO
DESCRIPTION			
SPRE -	£115	U before 31 Jan	
	£199	o after	
SARE -	£21	4 ,	
	£18	. 9	
llease	prepare	= 150 order &	71740.
Please	malie	2 150 order f	the
contents	List	o of the reports.	
)	
I'll DH	1- t	Le contents reners to	m mou
earther cop	y from	Le contents pages to	n have
		NICE	
INPUT:	Jan	uang.	
		A Comment of the Comm	
Project Charg	re Code:		



TABLE OF CONTENTS

I. INTRODUCTION

A. Scope and Objectives

B. Methodology

C. Report Structure

II. EXECUTIVE SUMMARY

A. Key Challenges

B. The Quality Issue

C. Recommendations

III. MARKET ANALYSIS AND FORECAST

A. Market Forecast

B. Market Dynamics

C. Market Structure

D. Competition

E. Country markets

IV. THE CLIENT CHALLENGE

A. The Client View

1. The need for Professional Services

2. Selecting a vendor

3. End-user concerns

4. The future

B. The Client Challenge

V. THE SERVICE CHALLENGE

A. Systems Integration

1. A strategic issue

2. The opportunities

3. The risks

4. The implications

B. New Services

1. Alternative approaches

2. Software maintenance

C. The Service Challenge

VI. THE PRODUCTIVITY CHALLENGE

A. The Fourth Generation

1. Products

2. Languages

3. Prototyping

B. Software Tools and Methods

1. Methodologies

2. CASE

3. Quality Assurance

C. The Productivity Challenge

Andrea
Carlents lists
SPRE
SARE

bard



VII. THE PEOPLE CHALLENGE

A. The Skills Problem
B. Trends and Opportunities

1. Trends 2. Technology

3. Standards

4. Strategic consultancy

C. The People Challenge

VII. CONCLUSIONS AND RECOMMENDATIONS

A. APPENDICES

A.A Appendix A: Professional Services Revenues

A.B Appendix B: Forecast Reconciliation
A.C Appendix C: End-User Survey - Questionnaire

A.D Appendix D: Survey - Sample Structures A.E Appendix E: Vendor Survey - Questionnaire



EXHIBITS

1	-1	Information Services Industry Structure
II	_1	W. Europe Professional Services Forecast
11		Reasons for Using Professional Services
		Selection Criteria for Professional Services
		User Concerns over Professional Services
		Key Vendor Challenges in Professional Services
	-6	The Quality Issue - Contributory Factors
	-7	Delivery of Professional Services
	-8	Recommendations
III	-1	W. Europe Professional Services Forecast
		Professional Services - Leading European Vendors
		Proportion of Country Professional Services Markets
		User Concerns - Independence from Equipment Vendor
	-5	Professional Services Revenues W. Europe (\$U.S. millions)
	_6	Professional Services Leading Vendors, France 1988
	-0	Professional Services Leading Vendors, United Kingdom 1988
	-/	Professional Services Leading Vendors, W. Germany 1988
	-0	Professional Services Leading Vendors, W. Germany 1988
	-9	Professional Services Leading Vendors, Italy 1988 Professional Services Leading Vendors, Netherlands 1988
	-10	Professional Services Leading Vendors, Belgium 1988
	-11	Professional Services Leading Vendors, Sweden 1988
		Professional Services Leading Vendors, Sweden 1988
	-13	Professional Services Leading Vendors, Spain 1988 Professional Services Leading Vendors, Switzerland 1988
	-14	Professional Services Leading Vendors, Switzerland 1988 Professional Services Leading Vendors, Denmark 1988
		Professional Services Leading Vendors, Denmark 1988 Professional Services Leading Vendors, Finland 1988
		Professional Services Leading Vendors, Finland 1988 Professional Services Leading Vendors, Norway 1988
		Professional Services Leading Vendors, Norway 1988 Professional Services Leading Vendors, Austria 1988
	-18	Professional Services Leading Vendors, Austria 1988
IV	-1	Reasons for Using Professional Services
	-2	Selection Criteria for Professional Services
	-3	Selection Criteria - United Kingdom
		Selection Criteria - France
		Selection Criteria - W. Germany
		Selection Criteria - Italy
		Selection Criteria - Manufacturing and Finance
		P.S. User Preference for Vendor Type
		User Preference for P.S. Vendor Type by Country
		User concerns - Response Profile
		Top User Concerns
		Overall User Concerns - Too Expensive
		United Kingdom User Concerns - Too Expensive
	-14	France User Concerns - Too Expensive
	-15	Overall User Concerns - Loss of Internal Expertise
	-16	United Kingdom User Concerns - Loss of Internal Expertise
	-17	Benelux User Concerns - Loss of Internal Expertise
	-18	Benelux User Concerns - Loss of Internal Expertise Overall User Concerns - Knowledge of Business Application
	10	The state of the s



v

VI

VTT

VIII

Α

В

-19 United Kingdom User Concerns - Knowledge of Business Application -20 France User Concerns - Knowledge of Business Application -21 Overall User Concerns - Dependency on Outsider -22 W. Germany User Concerns - Dependency on Outsider -23 Development Activity - Planned Applications -24 End-User Negative Comments -25 Professional Services Europe, Key Vendor Challenges -1 Systems Integration - Complexity factors -1 CASE Consultancy Activities -2 Quality Assurance - Opportunities -3 Quality Assurance - Reasons for Failure -1 Effect of 1992 - Opportunities -2 M.I.S. Department Challenges -3 Participation in Standards - Opportunities -4 Technical Issues - Interested End-Users -5 Technical Issues -6 Strategic Directions -1 Software Tools '89 Exhibitors - Computer Aided Maintenance -1 Forecast Data, Austria 1988 - 1994 -2 Forecast Data, Belgium 1988 - 1994 -3 Forecast Data, Denmark 1988 - 1994 -4 Forecast Data, Finland 1988 - 1994 -5 Forecast Data, France 1988 - 1994 -6 Forecast Data, W. Germany 1988 - 1994 -7 Forecast Data, Italy 1988 - 1994 -8 Forecast Data, Netherlands 1988 - 1994 -9 Forecast Data, Norway 1988 - 1994 -10 Forecast Data, Spain 1988 - 1994 -11 Forecast Data, Sweden 1988 - 1994 -12 Forecast Data, Switzerland 1988 - 1994 -13 Forecast Data, United Kingdom 1988 - 1994 -14 Forecast Data, Rest of Europe 1988 - 1994 -1 Reconciliation between 1988 and 1989 Forecasts



TABLE OF CONTENTS

- I Introduction
 - A. Scope of Report
 - B. Methodology
 - C. Report Structure
- II Executive Overview
 - A. The Industry Outlook A Decade of Opportunity
 - B. Market Sector Analysis
 - C. Major Country Markets
 - D. Other European Markets
 - E. Processing ServicesF. Network Services
 - F. Network Services
 G. Software products
 - H. Professional Services
 - I. Systems Integration
 - J. Turnkey Systems
 - K. Industry Market Opportunities
- III Market Overview and Forecasts
 - A. The Western European Opportunity
 - 1. Computer Software and Services Markets 1979/1989 Comparise
 - 2. Key Vendor Issues
 - Industry Driving Forces
 - a. Technology
 - b. Information Systems
 - c. The Environment
 - B. Market Forecasts for Computer Software and Services, 1989-1994
 - C. The Competitive Environment
 - D. Comparison with the World Market
- IV Market Sector Analysis
 - A. Processing Services
 - 1. Market Overview and Structure
 - Market Size and Growth, 1989-1994
 - 3. Market Dynamics
 - a. Processing Services
 - b. Systems Operations
 - 4. Competitive Environment
 - B. Network Services
 - 1. Market Overview and Structure
 - Market Size and Growth, 1989-1994
 - 3. Market Dynamics
 - a. Network Applications
 - b. Electronic Information Services
 - 4. Competitive Environment



- C. Software products
 - 1. Market Overview and Structure
 - Market Size and Growth, 1989-1994
 - 3. Market Dynamics
 - a. Applications Softwareb. Systems Software
 - 4. Competitive Environment
- D. Professional Services
- 1. Market Overview and Structure
 - 2. Market Size and Growth, 1989-1994
 - Market Dynamics
 - 4. Competitive Environment
- E. Systems Integration
 - 1. Market Overview and Structure
 - Market Size and Growth, 1989-1994
 - 3. Market Dynamics
 - Competitive Environment
- F. Turnkey Systems
 - 1. Market Overview and Structure
 - 2. Market Size and Growth, 1989-1994
 - Market Dynamics
 - a. b.
 - 4. Competitive Environment
- V Country Market Analysis
 - A. France Market Commentary
 - 1. Introduction
 - 2. Economic Environment
 - 3. Software and Services Industry
 - 4. Competitive Environment
 - B. West Germany Market Commentary
 - Introduction
 - 2. Economic Environment
 - 3. Software and Services Industry
 - 4. Competitive Environment
 - C. United Kingdom Market Commentary
 - 1. Introduction
 - 2. Economic Environment
 - Software and Services Industry
 - Competitive Environment
 - D. Italy Market Commentary
 - 1. Introduction
 - Economic Environment
 - 3. Software and Services Industry
 - 4. Competitive Environment
 - E. Sweden Market Commentary
 - 1. Introduction
 - 2. Economic Environment
 - Software and Services Industry
 Competitive Environment
 - F. Denmark Market Commentary
 - 1. Introduction



- Economic Environment 2.
- 3. Software and Services Industry Competitive Environment
- 4. G. Norway - Market Commentary
- 1. Introduction
 - 2. Economic Environment
 - 3. Software and Services Industry
 - Competitive Environment
 Finland Market Commentary
- н.
 - 1. Introduction
 - 2. Economic Environment
 - 3. Software and Services Industry
- Competitive Environment
- I. Netherlands - Market Commentary
 - 1. Introduction
 - Economic Environment 2.
 - 3. Software and Services Industry Competitive Environment 4.
 - Belgium Market Commentary J.
 - 1. Introduction
 - Economic Environment 2.
 - 3. Software and Services Industry Competitive Environment
- Switzerland Market Commentary ĸ.
- Introduction 1.

 - 2. Economic Environment
 - 3. Software and Services Industry Competitive Environment
- Austria Market Commentary L.
 - 1. Introduction
 - 2. Economic Environment
 - 3. Software and Services Industry
 - 4. Competitive Environment
- М. Spain - Market Commentary
 - 1. Introduction
 - 2. Economic Environment
 - 3. Software and Services Industry Competitive Environment
- 4. Rest of Europe - Market Commentary N.
 - 1. Introduction
 - Economic Environment 2.
 - Software and Services Industry 3.
- Α Appendix : Definition of Terms
- Appendix : Related INPUT Reports В
- Appendix : Detailed Forecast Data, Local Currencies С D Appendix : Detailed Forecast Data, ECUs
- Appendix : Reconciliation Е
- F Appendix : Analysis of Research Sample
- G Appendix : 1989 Exchange Rates, Inflation Assumptions and West European Economic Data



EXHIBITS

II -1 A Decade of Industry Growth, 1979-1989

- -2 Delivery Mode Analysis Western Europe Software and Services Industry, 1989-1994
- -3 Major Country Markets - Software and Services Industry, 1989-1994
- -4 Other West European Markets - Software and Services Industry, 1989-199 -5 Processing Services Market, 1989-1994
- Network Services Market, 1989-1994 -6
- -7 Software Products Market, 1989-1994 -8 Professional Services Market, 1989-1994
- -9 Systems Integration Market, 1989-1994 -10 Turnkey Systems Market, 1989-1994
- -11 Industry Market Analysis, Western European Computer Software and Services Market, 1989

TIT -1

Western European Computer Software and Services Markets, 1979-1989

-2 U.S. Dollar Exchange Rates, 1979-1989 Country Market Comparison, 1979-1989

-3 -4 Leading Vendors - 1979 Western European Software and Services Market

-5 Analysis of Western European Information Services Market, 1979-1994

- -6 Software and Services Market - Western Europe, 1989-1994 -7 Computer Software and Services Markets by Delivery Mode, 1989-1994
- -8 Computer Software and Services Markets by Delivery Mode, 1989-1994 -9 Software and Services Market Forecasts Western Europe, 1989-1994
- -10 Computer Software and Services Industry Country Markets, 1989-1994 -11 Computer Software and Services Industry - Country Markets, 1989-1994
- -12 Computer Software and Services Comparative Country Markets Western Europe, 1989-1994
- -13 Software and Services Markets Percent of GDP 1989
- -14 Software and Services Industry Market Analysis, 1989 Western Europe -15 World-Wide Revenues, 1988 European-Based Independent Vendors - Top 10
- -16 Top Vendor Rankings and Market Shares, 1988, Software and Services Western Europe - All Vendors
- Top Vendor Rankings and Market Shares, 1988, Software and Services -17 Western Europe - Independent Vendors
- -18 World Software and Services Market, 1989
- -19 Revenue growth in the Software and Services Industry, 1980-1989
- -20 Comparison of U.S. and Western European Software and Services Market Development, 1988-1994

ΙV

- -1 Processing Services Market, Western Europe
- Processing Services Market Forecasts, 1989-1994 Western Europe -2
- -3 Processing Services Comparative Country Markets, Western Europe -4 Processing Transaction, Utility and Other Services Western Europe, Distribution by Major Region, 1989



- -5 Processing Systems Operations Western Europe, Distribution by Major Region, 1989
- Proportion of Regional Total Software and Services Markets for -6 Processing Transaction, Utility and Other Services, 1989
- Top Vendor Rankings and Market Shares, 1988, Processing Services Wester -7 Europe
- -8
- Network Services Market, Western Europe Network Services Market Forecasts, 1989-1994 Western Europe -9
- -10 Network Services Comparative Country Markets, Western Europe
- -11 Factors Inhibiting Network Services
- -12 EIS Market Technological Drivers
- -13 Top Vendor Rankings and Market Shares, 1988, Network Services Western Europe
- -14 Software Products Market Structure
- -15 Software Products Market, Western Europe
- -16 Software Products Market, 1989-1994 Western Europe
- -17 Software Products Market Forecast by Platform Size, Western Europe 198
- -18 Software Products Market Forecasts, 1989-1994 Western Europe
- -19 Software Products Comparative Country Markets, Western Europe
- -20 Western European Workstation Applications Software Products Market by Sector, 1989
- -21 Top Vendor Rankings and Market Shares, 1988, Software Products Western Europe
- -22 Professional Services Market Structure
- -23 Professional Services Market, Western Europe
- -24 Professional Services Market Forecasts, 1989-1994 Western Europe
- -25 Professional Services Comparative Country Markets, Western Europe
- -26 Top Vendor Rankings and Market Shares, 1988, Professional Services Western Europe
- -27 Country Deviation from Western European Average - Professional Service Market, 1988 Systems Integration Market, Western Europe
- -28
- -29 Systems Integration Market Analysis, Western Europe, 1989-1994
- -30 Systems Integration Market Forecasts, 1989-1994 Western Europe
- -31 Systems Integration Comparative Country Markets, Western Europe
- -32 Top Vendor Rankings and Market Shares, 1988, Systems Integration Wester Europe
- -33 Turnkey Systems Market, Western Europe
- -34 Western European Turnkey Market by Equipment Platform, 1989
- -35 Turnkey Systems Market Forecasts, 1989-1994 Western Europe
- -36 Turnkey Systems Comparative Country Markets, Western Europe
- -37 Western European Turnkey Market by Vendor Type, 1989-1994
- -38 Top Vendor Rankings and Market Shares, 1988, Turnkey Systems Western Europe
- -1 Western European Software and Services Market Percentage Distribution Country, 1989
- -2 Revenue growth in the Software and Services Industry, 1978-1988, France
- -3 Software and Services Industry Market Analysis, 1989, France
- -4 Software and Services Market Forecasts, 1989-1994, France
- -5 Professional Services Market Forecasts, 1989-1994, France



- -6 Network Services Market Forecasts, 1989-1994, France
- Software Products Market Forecasts, 1989-1994, France -7
- -8 Professional Services Market Forecasts, 1989-1994, France
- -9 Turnkey Systems Market Forecasts, 1989-1994, France
- -10 Top Vendor Rankings and Market Shares, 1988, Software and Services, France
- -11 Top Vendor Rankings and Market Shares, 1988, Processing Services, Frai -12
- Top Vendor Rankings and Market Shares, 1988, Network Services, France Top Vendor Rankings and Market Shares, 1988, Software Products, France Top Vendor Rankings and Market Shares, 1988, Professional Services, -13
- -14 France
- -15
- Top Vendor Rankings and Market Shares, 1988, Systems Integration, Frai -16 Top Vendor Rankings and Market Shares, 1988, Turnkey Systems, France
- -17 Sema Group Ownership - Mid-1989
- -18 Revenue growth in the Software and Services Industry, 1978-1988, West Germany
- -19 Software and Services Industry Market Analysis, 1989, West Germany
- -20 Software and Services Market Forecasts, 1989-1994, West Germany -21
- Processing Services Market Forecasts, 1989-1994, West Germany Network Services Market Forecasts, 1989-1994, West Germany -22
- -23 Software Products Market Forecasts, 1989-1994, West Germany
- -24 Professional Services Market Forecasts, 1989-1994, West Germany
- -25 Turnkey Systems Market Forecasts, 1989-1994, West Germany
- -26 Top Vendor Rankings and Market Shares, 1988, Software and Services, We Germany
- -27 Top Vendor Rankings and Market Shares, 1988, Processing Services, West
- Top Vendor Rankings and Market Shares, 1988, Network Services, West -28 Germany
- -29 Top Vendor Rankings and Market Shares, 1988, Software Products, West Germany
- -30 Top Vendor Rankings and Market Shares, 1988, Professional Services, We Germany
- -31 Top Vendor Rankings and Market Shares, 1988, Systems Integration, West Germany
- -32 Top Vendor Rankings and Market Shares, 1988, Turnkey Systems, West Germany
- -33 Revenue growth in the Software and Services Industry, 1978-1988, Unite Kingdom
- -34 Software and Services Industry Market Analysis, 1989, United Kingdom
- Software and Services Market Forecasts, 1989-1994, United Kingdom -35
- Processing Services Market Forecasts, 1989-1994, United Kingdom -36
- -37 Network Services Market Forecasts, 1989-1994, United Kingdom
- -38 Software Products Market Forecasts, 1989-1994, United Kingdom
- -39 Professional Services Market Forecasts, 1989-1994, United Kingdom
- -40 Turnkey Systems Market Forecasts, 1989-1994, United Kingdom Top Vendor Rankings and Market Shares, 1988, Software and Services, -41
- United Kingdom -42 Top Vendor Rankings and Market Shares, 1988, Processing Services, Unit
- Kingdom -43 Top Vendor Rankings and Market Shares, 1988, Network Services, United
- Kingdom -44 Top Vendor Rankings and Market Shares, 1988, Software Products, United Kingdom



- Top Vendor Rankings and Market Shares, 1988, Professional Services, -45 United Kingdom
- -46 Top Vendor Rankings and Market Shares, 1988, Systems Integration, Unit Kingdom
- -47 Top Vendor Rankings and Market Shares, 1988, Turnkey Systems, United Kingdom
- -48 Revenue growth in the Software and Services Industry, 1978-1988, Italy
- Software and Services Industry Market Analysis, 1989, Italy -49
- -50 Software and Services Market Forecasts, 1989-1994, Italy
- -51 Processing Services Market Forecasts, 1989-1994, Italy
- -52 Network Services Market Forecasts, 1989-1994, Italy
- -53 Software Products Market Forecasts, 1989-1994, Italy Professional Services Market Forecasts, 1989-1994, Italy -54
- Turnkey Systems Market Forecasts, 1989-1994, Italy -55
- Top Independent Vendor Rankings and Market Shares, 1988, (Total -56
- Revenues) Software and Services, Italy -57 Top Vendor Rankings and Market Shares, 1988, All Vendors (Non-Captive
- Revenues) Software and Services, Italy Top Vendor Rankings and Market Shares, 1988, Processing Services, Ital -58
- -59 Top Vendor Rankings and Market Shares, 1988, Network Services, Italy -60 Top Vendor Rankings and Market Shares, 1988, Software Products, Italy
- Top Vendor Rankings and Market Shares, 1988, Professional Services, -61 Italv
- -62
- Top Vendor Rankings and Market Shares, 1988, Systems Integration, Ita.
 Top Vendor Rankings and Market Shares, 1988, Turnkey Systems, Italy -63
- -64 Software and Services Market Forecasts, 1989-1994, Sweden
- -65 Processing Services Market Forecasts, 1989-1994, Sweden
- -66 Network Services Market Forecasts, 1989-1994, Sweden -67 Software Products Market Forecasts, 1989-1994, Sweden
- -68 Professional Services Market Forecasts, 1989-1994, Sweden
- Turnkey Systems Market Forecasts, 1989-1994, Sweden -69
- -70 Top Vendor Rankings and Market Shares, 1988, Software and Services, Sweden
- -71 Top Vendor Rankings and Market Shares, 1988, Processing Services, Sweet -72 Top Vendor Rankings and Market Shares, 1988, Network Services, Sweden
- -73 Top Vendor Rankings and Market Shares, 1988, Software Products, Sweden Top Vendor Rankings and Market Shares, 1988, Professional Services, -74
- Sweden Top Vendor Rankings and Market Shares, 1988, Systems Integration, Swe Top Vendor Rankings and Market Shares, 1988, Turnkey Systems, Sweden -75
- -76 -77 Software and Services Market Forecasts, 1989-1994, Denmark
- -78 Processing Services Market Forecasts, 1989-1994, Denmark
- -79 Network Services Market Forecasts, 1989-1994, Denmark -80 Software Products Market Forecasts, 1989-1994, Denmark
- -81 Professional Services Market Forecasts, 1989-1994, Denmark
- Turnkey Systems Market Forecasts, 1989-1994, Denmark
 Top Vendor Rankings and Market Shares, 1988, Software and Services, -82
- -83 Denmark
- -84 Software and Services Market Forecasts, 1989-1994, Norway
- -85 Processing Services Market Forecasts, 1989-1994, Norway
- -86 Network Services Market Forecasts, 1989-1994, Norway
- -87 Software Products Market Forecasts, 1989-1994, Norway
- -88 Professional Services Market Forecasts, 1989-1994, Norway -89 Turnkey Systems Market Forecasts, 1989-1994, Norway



- -90 Top Vendor Rankings and Market Shares, 1988, Software and Services, Norway
- -91 Software and Services Market Forecasts, 1989-1994, Finland
- -92 Processing Services Market Forecasts, 1989-1994, Finland -93
- Network Services Market Forecasts, 1989-1994, Finland -94
- Software Products Market Forecasts, 1989-1994, Finland -95 Professional Services Market Forecasts, 1989-1994, Finland
- -96 Turnkey Systems Market Forecasts, 1989-1994, Finland
- -97 Top Vendor Rankings and Market Shares, 1988, Software and Services, Finland
- -98 Software and Services Market Forecasts, 1989-1994, Netherlands
- -99 Processing Services Market Forecasts, 1989-1994, Netherlands
- -100 Network Services Market Forecasts, 1989-1994, Netherlands
- -101 Software Products Market Forecasts, 1989-1994, Netherlands -102 Professional Services Market Forecasts, 1989-1994, Netherlands
- -103 Turnkey Systems Market Forecasts, 1989-1994, Netherlands -104 Top Vendor Rankings and Market Shares, 1988, Software and Services, Netherlands
- -105 Top Vendor Rankings and Market Shares, 1988, Processing Services, Netherlands
- -106 Top Vendor Rankings and Market Shares, 1988, Network Services,
- Netherlands -107 Top Vendor Rankings and Market Shares, 1988, Software Products,
- Netherlands -108 Top Vendor Rankings and Market Shares, 1988, Professional Services, Netherlands
- -109 Top Vendor Rankings and Market Shares, 1988, Systems Integration, Netherlands
- -110 Top Vendor Rankings and Market Shares, 1988, Turnkey Systems, Netherlands
- -111 Software and Services Market Forecasts, 1989-1994, Belgium
- -112 Processing Services Market Forecasts, 1989-1994, Belgium
- -113 Network Services Market Forecasts, 1989-1994, Belgium
- -114 Software Products Market Forecasts, 1989-1994, Belgium
- -115 Professional Services Market Forecasts, 1989-1994, Belgium
- -116 Turnkey Systems Market Forecasts, 1989-1994, Belgium
- -117 Top Vendor Rankings and Market Shares, 1988, Software and Services, Belgium
- -118 Software and Services Market Forecasts, 1989-1994, Switzerland
- -119 Processing Services Market Forecasts, 1989-1994, Switzerland
- -120 Network Services Market Forecasts, 1989-1994, Switzerland
- -121 Software Products Market Forecasts, 1989-1994, Switzerland
- -122 Professional Services Market Forecasts, 1989-1994, Switzerland
- -123 Turnkey Systems Market Forecasts, 1989-1994, Switzerland
- -124 Top Vendor Rankings and Market Shares, 1988, Software and Services, Switzerland
- -125 Software and Services Market Forecasts, 1989-1994, Austria
- -126 Processing Services Market Forecasts, 1989-1994, Austria
- -127 Network Services Market Forecasts, 1989-1994, Austria
- -128 Software Products Market Forecasts, 1989-1994, Austria
- -129 Professional Services Market Forecasts, 1989-1994, Austria
- -130 Turnkey Systems Market Forecasts, 1989-1994, Austria
- -131 Top Vendor Rankings and Market Shares, 1988, Software and Services, Austria



- -132 Software and Services Market Forecasts, 1989-1994, Spain
- -133 Processing Services Market Forecasts, 1989-1994, Spain
- -134 Network Services Market Forecasts, 1989-1994, Spain
- -135 Software Products Market Forecasts, 1989-1994, Spain -136 Professional Services Market Forecasts, 1989-1994, Spain
- -137 Turnkey Systems Market Forecasts, 1989-1994, Spain
- -138 Top Vendor Rankings and Market Shares, 1988, Software and Services, Spain
- -139 Software and Services Market Forecasts, 1989-1994, Rest of Europe
- C -1 Software and Services Market Forecast in Local Currency by Market
- Segment, 1989-1994, France
 -2 Software and Services Market Forecast in Local Currency by Market
- Segment, 1989-1994, West Germany
 -3 Software and Services Market Forecast in Local Currency by Market
- Segment, 1989-1994, United Kingdom
 -4 Software and Services Market Forecast in Local Currency by Market
- Segment, 1989-1994, Italy

 -5 Software and Services Market Forecast in Local Currency by Market
- Segment, 1989-1994, Sweden
 -6 Software and Services Market Forecast in Local Currency by Market
- Segment, 1989-1994, Denmark
 -7 Software and Services Market Forecast in Local Currency by Market
- Segment, 1989-1994, Norway

 -8 Software and Services Market Forecast in Local Currency by Market
- Segment, 1989-1994, Finland
 -9 Software and Services Market Forecast in Local Currency by Market
- Segment, 1989-1994, Netherlands
 -10 Software and Services Market Forecast in Local Currency by Market
- Segment, 1989-1994, Belgium
 -11 Software and Services Market Forecast in Local Currency by Market
- Segment, 1989-1994, Switzerland
 -12 Software and Services Market Forecast in Local Currency by Market
- Segment, 1989-1994, Austria
 -13 Software and Services Market Forecast in Local Currency by Market
- Segment, 1989-1994, Spain
 -14 Software and Services Market Forecast in Local Currency by Market
 Segment, 1989-1994, Rest of Europe
- D--1 Software and Services Market Forecast in ECUs by Market Segment, 1989-1994, France
- -2 Software and Services Market Forecast in ECUs by Market Segment, 1989-1994, West Germany
- -3 Software and Services Market Forecast in ECUs by Market Segment, 1989-1994, United Kingdom
- -4 Software and Services Market Forecast in ECUs by Market Segment, 1989-1994, Italy
- -5 Software and Services Market Forecast in ECUs by Market Segment, 1989-1994, Sweden



- Software and Services Market Forecast in ECUs by Market Segment, 1989--6 1994, Denmark
- -7 Software and Services Market Forecast in ECUs by Market Segment, 1989-1994, Norway Software and Services Market Forecast in ECUs by Market Segment, 1989.
- 1994, Finland Software and Services Market Forecast in ECUs by Market Segment, 1989. -9
- 1994, Netherlands -10 Software and Services Market Forecast in ECUs by Market Segment, 1989.
- 1994, Belgium -11 Software and Services Market Forecast in ECUs by Market Segment, 1989-
- 1994, Switzerland -12 Software and Services Market Forecast in ECUs by Market Segment, 1989. 1994, Austria
- -13 Software and Services Market Forecast in ECUs by Market Segment, 1989-1994, Spain
- Software and Services Market Forecast in ECUs by Market Segment, 1989. -14 1994, Rest of Europe
- -1 1988 Western European Computer Software and Services Market, Reconciliation between 1988 and 1989 Reports
- -1 Analysis of Research Sample

-8

- -1 U.S. Dollar and ECU Exchange Rates, 1989 -2 Inflation Rates, 1988- 1994
- -3 GNP Growth Rates, 1988-1990 -4 Western European Country Economic Data, 1983-1988

